RESEARCH





Magnitude and determinants of early initiation and exclusive breastfeeding at six weeks postpartum: evidence from the PMA Ethiopia longitudinal survey

Addisalem Zebene Armdie^{1*}[®], Bedilu Alamirie Ejigu², Assefa Seme³, Selamawit Desta⁴, Mahari Yihdego¹ and Solomon Shiferaw³

Abstract

Background Early initiation and exclusive breastfeeding are crucial in preventing child morbidity and mortality. Despite the importance of these practices, rates of timely initiation of breastfeeding and exclusive breastfeeding remain suboptimal in many sub-Saharan countries, including Ethiopia. This paper aimed to estimate the prevalence and identify determinants of breastfeeding initiation within the first hour after birth and exclusive breastfeeding in Ethiopia.

Methods Data from the Performance Monitoring for Action Ethiopia project, a national survey conducted from August 2019 to September 2020, were used. The analytical sample comprises 2564 postpartum women and their children; data reported at baseline during enrollment and six weeks postpartum were used in this analysis. A multi-level binary logistic regression model was employed to identify determinant factors linked with initiation breastfeeding and exclusive breastfeeding.

Results Of the 2564 mothers, 77.8% of infants breastfed within the first hour of birth and 68.4% of women practiced exclusive breastfeeding at six weeks postpartum with significant variation across regions. In the multivariate analysis, mothers who had cesarean delivery were less likely to initiate early breastfeeding as compared to mothers with vaginal delivery (AOR 0.27; 95% CI 0.17, 0.41). The odds of early initiation of breastfeeding were higher for mothers whose baby cried immediately after birth (AOR 3.31; 95% CI 1.95, 5.62) and who had skilled assisted delivery (AOR 2.13; 95% CI 1.01, 4.48). Other factors that were significantly associated with early initiation of breastfeeding were obstetric complication(s), parity, immediate mother-to-baby skin-to-skin contact, immediate postnatal care and the region. Similarly, mothers whose babies had a good neonatal birth status (AOR 1.81; 95% CI 1.09, 2.99) were more likely to exclusively breastfeed their child at six weeks postpartum.

Conclusions Early initiation of breastfeeding and exclusive breastfeeding is sub-optimal in Ethiopia. Nutrition programmers should consider regional variations in designing intervention programs to enhance breastfeeding practices. Healthcare providers should give special attention to women at risk such as those giving birth through cesarean section and having obstetric complications during delivery.

*Correspondence: Addisalem Zebene Armdie zebene.addisalem@gmail.com Full list of author information is available at the end of the article



© The Author(s) 2024. **Open Access** This article is licensed under a Creative Commons Attribution 4.0 International License, which permits use, sharing, adaptation, distribution and reproduction in any medium or format, as long as you give appropriate credit to the original author(s) and the source, provide a link to the Creative Commons licence, and indicate if changes were made. The images or other third party material in this article are included in the article's Creative Commons licence, unless indicated otherwise in a credit line to the material. If material is not included in the article's Creative Commons licence and your intended use is not permitted by statutory regulation or exceeds the permitted use, you will need to obtain permission directly from the copyright holder. To view a copy of this licence, visit http://creativecommons.gr/licenses/by/4.0/. The Creative Commons Public Domain Dedication waiver (http://creativecommons.gr/licenses/by/4.0/.

Keywords Exclusive breastfeeding, Timely initiation breastfeeding, Ethiopia, Prevalence, Factors, Longitudinal data

Background

Since 1990, there has been a significant improvement in child survival worldwide. However, the decrease in neonatal death from 5 million in 1990 to 2.4 million in 2020 has been slower than the decrease in post-neonatal under-5 mortality [1]. Addressing mortality during the neonatal period requires a system-wide approach and a set of interventions including promoting breastfeeding within the first hour after birth and exclusive breastfeeding for the first six months postpartum [2, 3].

The World Health Organization (WHO) recommends that all neonates be breastfed within one hour of birth which is defined as early initiation of breastfeeding (early initiation of breastfeeding) and be exclusively breastfed (EBF) as the infant receiving only breast milk, no other liquids or solids with the exception of oral rehydration solution, supplements or medicines up to six months of age [4].

Early initiation of breastfeeding provides the infant with colostrum. Since the first milk is rich in anti-microbial and anti-inflammatory agents such as lactobacillus bifidus, lactoferrin, and secretory immunoglobulin A (sIgA) which can protect babies from infections, it is often called the "first immunization" [5]. Early breastmilk intake also encourages the maturity of the intestines, and introduces new microbial communities that stimulate growth and development of the infant gut microbiome [6]. In addition, at the time of initiation of early breastfeeding, there is skin-to-skin contact between the baby and mother, and the skin temperature of the mother's chest will adjust to the baby's body temperature, thereby reducing the risk of hypothermia [7].

Exclusive breastfeeding or feeding only breast-milk eliminates the ingestion of pathogenic micro-organisms through contaminated water, other fluids, and foods, and also prevents damage to the immunologic barriers in the infant's gut from contaminants or allergenic substances in infant formula or food [8]. Babies who receive early initiation of breastfeeding, and who are breastfed exclusively for the first six months are less likely to experience gastrointestinal and respiratory infection.

According to an analysis of the Demographic and Health Survey (DHS) in Sub-Saharan Africa and South Asian countries, the prevalence of early initiation of breastfeeding among children ranged from 34.7% to 66.4%, with the lowest percentage in Nigeria and the highest in Nepal [9–12]. As per a meta-analysis done using 29 sub-Saharan African countries the overall prevalence of exclusive breastfeeding ranged between

a lowest of 23.70% in Central Africa to a highest of 56.57% in Southern Africa [13]. In Ethiopia, according to 2016 Ethiopian Demographic and Health Survey (EDHS), less than three-quarter (73%) of infants had timely initiation of breastfeeding and 58% of children under six months of age were exclusively breastfeed [14].

Various studies from different countries have identified different factors affecting timely initiation and exclusive breastfeeding [15, 16]. A recent systematic review in South Asia, which included 25 studies from 7 countries, revealed that early initiation of breastfeeding is predominately associated with socioeconomic, healthrelated and individual factors; newborn sex, maternal age, presence of a professional birth attendant, maternal education, parity, caesarean section and low birthweight [17]. A pooled data from the DHS program in 27 Sub-Saharan countries showed that mothers with a secondary education or higher, mothers within the ages of 25-34 years, rural residence, richer household wealth quantile, 4+antenatal care visit, delivering in a health facility, singleton birth, being a female infant and younger age infants were the factors that were associated with increased likelihood of exclusive breastfeeding [18].

Most of the studies on this topic in Ethiopia and other African countries use data from relatively smallscale surveys. Studies using large scale survey like the EDHS ask women who have children 0–23 months of age and therefore rely on mother's recall of timing of initiation and exclusive breastfeeding practice and as such, they may not provide accurate data on either the population-based prevalence, or barriers to early initiation of breastfeeding and exclusive breastfeeding.

To address these methodological limitations and gaps in the current global evidence-base, we analyzed the Performance Monitoring for Action (PMA) Ethiopia cohort survey data which prospectively collect data from all women who are pregnant or six weeks postpartum at the time of enrollment in the survey and follows up with these women at 6-weeks, 6-months, and 1-year postpartum, nationally. The data at six-week postpartum enabled us to determine the rate and contributing factors of early initiation of breastfeeding and EBF, when mothers may more easily recall their breastfeeding behavior. A further benefit of the study's panel design enabled us to investigate additional maternal characteristics that are not covered by previous crosssectional studies, such as maternity waiting home use, newborn outcome (need of resuscitation or not) and mother to baby skin-to-skin contact.

Therefore, this study aims to determine the prevalence and determinants of early initiation of breastfeeding and exclusive breastfeeding at six weeks postpartum, using national panel survey data conducted in Ethiopia.

Methods

Data source

This analysis used data from PMA Ethiopia, a cohort study conducted from October 2019 to August 2021. PMA Ethiopia survey is a national study being implemented in collaboration between Addis Ababa University (AAU), the Ethiopia Federal Ministry of Health (FMOH), and Johns Hopkins Bloomberg School of Public Health (JHSPH). PMA Ethiopia generates timely cross-sectional and longitudinal data on reproductive, maternal, and newborn health indicators to inform national and regional government priorities and policies [19].

PMA Ethiopia conducted a full census in 217 enumeration areas (EA) across six regions and listed 36,614 households between October and November 2019. All women aged 15–49 in these households were screened (32,792) and, if they reported being currently pregnant or having delivered within the past six weeks, were eligible for the panel study; 2,889 women were identified as eligible and 2,855 enrolled with a response rate of 98.4% and 93.6% for the baseline and 6-week surveys, respectively. The panel was conducted in six regions that collectively represent 90% of the population in Ethiopia; Addis Ababa, Afar, Amhara, Oromia, SNNP and Tigray [19].

The baseline interview collected information about women's sociodemographic characteristics. Information about initiation of breastfeeding, exclusive breastfeeding and maternal health service-related variables was collected at the six-week postpartum follow-up interview. Women who were already 5–9 weeks postpartum at enrollment were asked all the sociodemographic, breastfeeding and maternal health service-related questions during the baseline interview. Informed consent to participate was obtained at the screening and prior to enrollment by all participants and was provided verbally [19].

Among the 2855 enrolled pregnant or recently postpartum women in our survey, 2,664 completed six-week postpartum interviews (conducted at baseline and six weeks postpartum), 2564 women with live births used for the analysis (100 women with miscarriage or abortion excluded) (Fig. 1).

Estimated or actual delivery dates of women were used to schedule the six-week postpartum interview, which was conducted when respondents were about six weeks postpartum. *Women who were pregnant or 0–4 weeks postpartum at the time of the first panel interview received the sociodemographic characteristics related survey questions at baseline and questions related to their breastfeeding behavior and maternal care services at 6-week postpartum interview. **Women who were 5–9 weeks postpartum at the time of the first panel interview received a combined set of survey questions that included the six-week survey, that other women received during two separate interviews.

We used the baseline and six-week postpartum interview data that are collected at that particular period in order to assess the magnitude of early initiation of breastfeeding and exclusive breastfeeding and its relationship with the sociodemographic, maternal and child health related factors.

Study variables

Early initiation of breastfeeding and exclusive breastfeeding (EBF) are the main outcomes (variables of interest) of this study.

Early initiation of breastfeeding was assessed by asking women *"How long after birth did you first put the baby to the breast"*, responses were recorded in minutes, hours, or days when baby was first put to breast. A binary variable was then created and categorized as: (1) early initiation of breastfeeding if a newborn was breastfed within 1 h after birth, or (2) delayed initiation of breastfeeding if a child was breastfed after 1 h [20]. This indicator was self-reported by mothers who were approximately sixweeks postpartum at time of interview.

Exclusive breastfeeding was calculated as the proportion of infants, who received only breast milk and no other liquids or solids based on a 24-h recall (exclusive of medication, immunizations, ORS drops, or vitamin supplements) at the 6-week follow-up visit. Similarly, exclusive breastfeeding was expressed as a dichotomous variable with category 1 for EBF and category 0 for non-EBF [19].

Table 1 shows the operational definition/ description for all the variables included in this study.

Statistical analysis

We used descriptive statistics to examine the distribution of women's sociodemographic and reproductive characteristics (Table 2, pattern of initiation of breastfeeding and exclusive breastfeeding). We assessed the bivariate distributions of early initiation of breastfeeding and exclusive breastfeeding with each covariate. Maternal and infant characteristics of early initiation of breastfeeding and EBF were compared to those of breastfeeding initiation > 1 h after birth, and non EBF respectively.

We conducted a series of bivariate and multivariate analyses by using a multilevel binary logistic regression model to examine the association between explanatory variables with the outcome variables while controlling for confounding factors. Those explanatory variables that PMA Ethiopia Panel Study Cohort Diagram: October 2019-August 2021

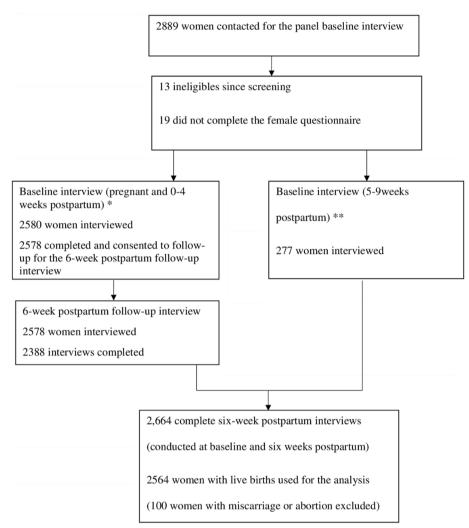


Fig. 1 PMA Ethiopia Panel study cohort diagram; October 2019 to August 2021

showed significance (p < 0.25) in the bivariate analysis were included for multivariate analysis. Let y_{ij} denote the binary outcome for subject *i* in cluster *j*, and assume y_{ij} follows a Bernoulli distribution with probability of success, p_{ij} . Then, using the usual logit link function, a binary outcome can be associated with a linear predictor as follows:

$$logit(p_{ij}) = \beta_0 + \beta X_{ij} + u_j$$

where β_0 is an intercept, β is an unknown parameter for individual level predictors, and u_j are mutually independent Gaussian random effects used to capture withincluster correlation. In standard multilevel models, u_j is usually assumed to be a normally distributed random intercept with mean 0 and variance σ_u^2 . The multilevel approach produces reliable standard errors and parameter estimates when outcomes for individuals within clusters are correlated [21, 22].

Breastfeeding initiation at > 1 h after birth, and nonexclusive breastfeeding respectively and multiple logistic regression analysis was performed to determine the adjusted odds ratio (AOR). We used multivariate, multilevel models to estimate differences in women's odds of timely initiation of breastfeeding and exclusive breastfeeding by individual characteristics, adjusting for clustering of women within the enumeration area. We examined model fit by analyzing model fit statistics (i.e., Aikake's Information Criterion (AIC) values) and assessed collinearity at 0.6 using a correlation matrix for all analytic variables. Statistical significance for the

Table 1 Operational definition of variables

	Variable description
Maternal age	Classified as: 15–19, 20–24, 25–34, 35–49
Parity	Number of births: 0 births, 1–2 births, 3+births
Education	Never attended, primary, secondary/higher
Marital status	Not married, Married/in union, Single/divorced/widowed
Religion	Protestant, Orthodox, Muslim, catholic/others
Place of delivery	Facility, Home
Mode of delivery	Caesarean, Vaginal
Type of delivery attendant	Skill birth attendant (Yes/No)
Maternity home use	Mother use maternity waiting home before labor (Yes/No)
Child sex	Male, female
Household wealth index	Household Wealth quintiles (low, middle, high)
Residence	Place of residence: urban, rural
Region	Six administrative regions of Ethiopia where the PMA Ethiopia panel survey is conducted (Addis Ababa, Afar, Amhara, Oromia, SNNP, and Tigray)
PNC	Mothers are considered to have PNC, if they have immediate visit with in 1 h of birth (for the early initiation of breast-feeding) or PNC visit at six-week postpartum period (for EBF)
Pregnancy intention	Mothers who want to become pregnant then (intended) or want to wait until later or not want to have any / any more children at all (unintended) at the time she became pregnant
Postpartum nutrition counseling	If Mothers got a counseling about EBF during PNC visit from health care providers (Yes/No)
Obstetric Complication	Presence of any of the below self-reported maternal complications. This are "Bleeding, membrane rupture before labor, membrane rupture at < 9 months gestation, malpresentation/malposition, prolonged labor (> 12 h), convulsion, retained placenta (> 30 min),high fever with foul smelling discharge or lower abdominal pain"
Immediate neonatal birth status	Whether baby cried immediately after birth or baby needed Resuscitation after birth
Immediate skin-to-skin contact	Whether baby placed to mother's chest immediately after birth or not
Child illness	Whether baby suffered from any illness since birth

adjusted multivariate analysis was set to p < 0.05. All analyses were weighted to reflect the national population of pregnant and postpartum women in Ethiopia and to account for the complex survey design. All analyses were conducted in Stata/SE, Version 17 [23].

Ethical considerations

The PMA Ethiopia survey received ethical approval from Addis Ababa University, College of Health Sciences (AAU/CHS) (Ref: AAUMF 03–008) and the Johns Hopkins University Bloomberg School of Public Health (JHSPH) Institutional Review Board (FWA00000287). Additional information on the PMA Ethiopia survey design, including weighting and informed consent procedures, is described elsewhere [19].

Results

Sociodemographic and maternal health service characteristics

Tables 2 and 3 presents the sociodemographic characteristics of the mothers/infants and the distribution of breastfeeding practices by background characteristics. A total of 2564 mothers who are at six weeks postpartum were included in the study, and 48.8% of the women were between 25–34 years old. Four in every ten mothers (41.0%) had never attended school. A predominant percentage of mothers lived in rural area (77.2%) and in Oromia region (43.7%).

More than half (54.4%) of women delivered at a health facility with regional variation (Fig. 2) The majority (94.5%) of the women had vaginal delivery for their most recent birth and approximately six in ten (58.6%) women's deliveries were assisted by a skilled birth attendant, and 37.3% of the respondents reported having had some complications during or within 24 h of delivery.

Most of the women (95.4%) reported that their baby cried/breathed normally immediately after birth without need of any resuscitation. Less than half of newborns (44.9%) were placed on their mother's chest immediately after birth. More than three fifth (65.8%) of the mothers reported not having any postnatal care (PNC) after delivery and only 14.5% of women reported that the health provider discusses about exclusive breastfeeding during their PNC visit. Four in ten (40.8%) infants had experienced some illness since delivery.

Page 6 of 16

Table 2 Individual, household and community levelcharacteristics of living infants aged 6 weeks, PMA Ethiopia 2019–2021 cohort (n=2564)

Variables	Overal	I
	n	%
Maternal age (in years)		
15–19	273	10.7
20–24	621	24.2
25–34	1252	48.8
35–49	418	16.3
Maternal education		
Never attended	1052	41.0
Primary	1024	39.9
Secondary /higher	487	19.0
Marital status		
Married	2443	95.3
Unmarried/divorced/widowed	121	4.7
Residence		
Urban	584	22.8
Rural	1980	77.2
Region		
Addis	103	4.0
Afar	50	2.0
Amhara	527	20.6
Oromia	1121	43.7
SNNP	584	22.8
Tigray	178	7.0
Religion		
Protestant	647	25.2
Orthodox	1001	39.0
Muslim	867	33.8
Catholic/other	49	1.9
Parity		
1	1028	40.1
2+	1536	59.9
Wealth quintile		
Low	1029	40.1
Middle	508	19.8
High	1027	40.1
Antenatal care visits		
Zero visit	798	31.1
1–3 visits	796	31.1
4 or more visits	970	37.8
Delivery place		
Home	1169	45.6
Facility	1395	54.4
Mode of delivery		
Vaginal	2423	94.5
Caesarean	141	5.5
Skilled birth attendant		
Yes	1502	58.6
Νο	1062	41.4

Table 2 (continued)

Variables	Overall	
	n	%
Maternity waiting home use before labor		
Yes	378	14.7
No	2186	85.3
PNC		
No	1688	65.8
Yes	876	34.2
Discussion about EBF during PNC		
Yes	371	14.5
No	2193	85.5
Obstetric complication		
Yes	956	37.3
No	1608	62.7
Pregnancy intention		
Intended	1629	63.5
Unintended	935	36.5
Newborn sex		
Male	1310	52.0
Female	1210	48.0
Birth outcome		
Single	2521	98.3
Twin	43	1.7
Baby cry/breathe normally immediately after	er birth	
Yes	2446	95.4
No	118	4.6
Baby placed on mother's chest immediately	after delivery	
Yes	1150	44.9
No	1414	55.1
Infant illness since birth		
No illness	1517	59.2
Any illness	1047	40.8

Breastfeeding characteristics

The majority of the respondents (93.3%) reported that they were breastfeeding during the six-week postpartum interview. Of the total 2564 enrolled six-week postpartum women, 77.8% of mothers reported breastfeeding their infants within first hour of birth. The percentage of timely initiation of breastfeeding is higher in Oromia followed by Addis Ababa and lowest in Afar region (Fig. 3).

About a quarter of the surveyed women-initiated breastfeeding between one and 24 h of birth and 7% started breastfeeding after 24 h of delivery (Table 4).

Nearly seven in ten (68.4%) women practiced EBF at six weeks postpartum with significant variation across regions, ranging from the lowest in Afar to the highest in Tigray region (Fig. 4).

Table 3 Percent distribution of early initiation of breastfeeding and EBF by background characteristics, among infants six weeks old and still alive at the time of the interview, PMA Ethiopia 2019–2021 cohort (n = 2564)

Background characteristics	Time to First Bre	astfeed	P value	Exclusively brea	P value	
	Early n (%)	Delayed n (%)		Yes n (%)	No n (%)	
Maternal age (in years)						
15–19	207 (75.8%)	66 (24.2%)	0.067	165 (60.4%)	108 (39.6%)	0.022*
20–24	504(81.3%)	116 (18.7%)		440 (70.9%)	181 (29.1%)	
25–34	972(77.7%)	280 (22.3%)		864 (69.0%)	388 (31.0%)	
35–49	312(74.6%)	106 (25.4%)		285 (68.2%)	133 (31,8%)	
Maternal education						
Never attended	813 (77.2%)	240 (22.8%)	0.001*	751 (71.4%)	302 (28.6%)	0.101
Primary	781 (76.3%)	243 (23.7%)		660 (64.4%)	364 (35.6%)	
Secondary /higher	402 (82.5%)	85 (17.5%)		343 (70.4%)	144 (29.6%)	
Marital status						
Married	1907 (78.0%)	536 (22.0%)	0.795	1666 (68.2%)	777 (31.8%)	0.465
Unmarried/divorced/widowed	89 (73.7%)	32 (26.3%)		88 (72.6%)	33 (27.4%)	
Residence						
Urban	474 (81.2%)	110 (18.8%)	0.000*	394 (67.5%)	190 (32.5%)	0.244
Rural	1521 (76.8%)	459 (23.2%)		1360(68.7%)	621 (31.3%)	
Region						
Addis	82 (79.0%)	22 (21.0%)	0.000*	59 (56.7%)	45 (43.3%)	0.000*
Afar	32 (64.3%)	18 (35.7%)		24 (47.5%)	26 (52.5%)	
Amhara	377 (71.4%)	151 (28.6%)		405 (76.8%)	122 (23.2%)	
Oromia	921 (82.1%)	200 (17.9%)		776 (69.2%)	345 (30.8%)	
SNNP	456 (78.1%)	128 (21.9%)		347 (59.4%)	237 (40.6%)	
Tigray	128 (72.0%)	50 (28.0%)		144 (80.7%)	34 (19.3%)	
Religion						
Protestant	507 (78.4%)	140 (21.6%)	0.578	414 (64.0%)	233 (36.0%)	0.000*
Orthodox	735 (73.4%)	266 (26.6%)		724 (72.4%)	277 (27.6%)	
Muslim	713 (82.3%)	153 (17.7%)		583 (67.3%)	283 (32.7%)	
Catholic/other	40 (81.6%)	9 (18.4%)		32 (64.6%)	18 (35.4%)	
Parity	. ,	, , ,			. ,	
			0.467			0.019
1	781 (76.02%)	247 (23.98%)		676 (65.7%)	352(34.3%)	
2+	1996 (77.84%)	568 (22.16%)		1078 (70.2%)	458 (29.8%)	
Wealth quintile	. ,	, , , , , , , , , , , , , , , , , , ,			, , , , , , , , , , , , , , , , , , ,	
Low	789 (76.7%)	239 (23.3%)	0.002*	694 (67.4%)	335 (32.6%)	0.066
Middle	396 (78.0%)	112 (22.0%)		354 (69.7%)	154 (30.3%)	
High	810 (78.9%)	217 (21.1%)		706 (68.7%)	321 (31.3%)	
Antenatal care visits						
Zero visit	614 (77.0%)	184 (23.0%)	0.009*	506 (63.4%)	292 (36.6%)	0.000*
1–3 visits	613 (76.9%)	184 (23.1%)		572 (71.8%)	224 (28.2%)	
4 or more visits	769 (79.3%)	201 (20.7%)		676 (69.7%)	294 (30.3%)	
Delivery place						
Home	864 (73.9%)	306 (26.1%)	0.000*	801 (68.5%)	368 (31.5%)	0.139
Facility	1132 (81.2%)	263 (18.8%)		953 (68.3%)	442 (31.7%)	
Mode of delivery						
Vaginal	1915 (79.0%)	509 (21.0%)	0.000*	1666 (68.7%)	757 (31.3%)	0.112
Caesarean	81 (57.7%)	60 (42.3%)		88 (62.5%)	53 (37.5%)	=

Table 3 (continued)

Background characteristics	Time to First Bre	eastfeed	P value	Exclusively brea	P value	
	Early n (%)	Delayed n (%)		Yes n (%)	No n (%)	
Skilled birth attendant						
Yes	1219 (81.2%)	283 (18.8%)	0.000*	1026 (68.3%)	476 (31.7%)	0.178
No	776 (73.1%)	285 (26.9%)		727 (68.5%)	334 (31.5%)	
Maternity waiting home use before	ore labor					
Yes	296 (78.5%)	81 (21.5%)	0.062	263 (69.8%)	114 (30.2%)	0.019*
No	1699 (77.7%)	487 (22.3%)		1490 (68.2%)	696 (31.8%)	
PNC						
No	1284 (76.0%)	405 (24.0%)	0.000*	1167 (69.1%)	587 (67.0%)	0.492
Yes	712 (81.3%)	163 (18.7%)		587 (67.0%)	289 (33.0%)	
Discussion about EBF during PN	c					
Yes	287 (77.3%)	84 (22.7%)	0.388	250 (67.2%)	122 (32.8%)	0.784
No	1709 (77.9%)	484 (22.1)		1504 (68.6%)	688 (31.4%)	
Obstetric complication						
Yes	694 (72.6%)	262 (27.4%)	0.000*	635 (66.4%)	322 (33.6%0	0.089
No	1302 (81.0%)	306 (19.0%)		1119 (69.6%)	489 (30.4%)	
Pregnancy intention						
Intended	1279 (78.5%)	350 (21.5%)	0.979	1114 (68.4%)	515 (31.6%)	0.900
Unintended	717 (76.7%)	218 (23.3%)		640 (68.4%)	295 (31.6%)	
Newborn's sex						
Male	1028 (78.5%)	282 (21.5%)	0.314	875 (66.8%)	435 (33.2%)	0.000*
Female	967 (79.9%)	244 (20.1%)		878 (72.6%)	332 (27.4%)	
Birth outcome						
Single	1968 (78.1%)	552 (21.9%)	0.002*	1751 (69.5%)	770 (30.5%)	0.000*
Twin	28 (63.4%)	16 (36.6%)		3 (7.0%)	40 (93.0%)	
Baby cry/breathe normally imme	ediately after birth					
Yes	1952 (79.8%)	494 (20.2%)	0.000*	1707 (69.8%)	740 (30.2%)	0.000*
No	43 (36.9%)	74 (63.1%)		47 (40.2%)	70 (59.8%)	
Baby placed on mother's chest ir	nmediately after deliv	ery				
Yes	976 (84.8%)	174 (15.2%)	0.000*	813 (70.7%)	337 (29.3%)	0.000*
No	1020 (72.1%)	394 (27.9%)		941 (66.6%)	473 (33.4%)	
Infant illness since birth						
No illness	1193 (78.6%)	325 (21.4%)	0.039*	1104 (72.7%)	414 (27.3%)	0.000*
Any illness	803 (76.7%)	244 (23.3%)		650 (62.1%)	397 (37.9%)	

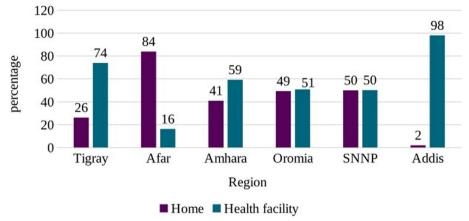
* *P* value < 0.05

Determinants of early initiation of breastfeeding

The mode of delivery had significant association with timely initiation of breastfeeding with mothers delivering by caesarean section having 73% reduced odds of early breastfeeding initiation (AOR 0.27; 95% CI 0.17, 0.41) compared to mothers who had a vaginal delivery. In addition, mothers who have two or more children had a higher chance of initiating breastfeeding timely (AOR 1.54; 95% CI 1.13, 2.09) than primiparous women. The likelihood of early breastfeeding initiation were more than two times higher for mothers who were delivered by a skilled birth attendant (SBA) (AOR 2.13; 95% CI

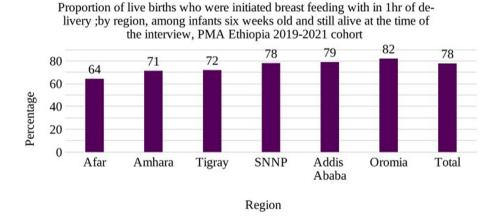
1.01, 4.48) compared to mothers who did not have SBA assistance.

Mothers whose baby cried immediately after birth without a need of resuscitation were three times more likely to initiate breastfeeding timely (AOR 3.31; 95% CI 1.95, 5.62). Again, immediate skin-to-skin contact; putting the infant on the mother's chest right after delivery increased the likelihood to early initiation of breastfeeding (AOR 1.58; 95% CI 1.14, 2.20). In addition, timely breastfeeding initiation was also significantly associated with immediate PNC (PNC with in 1 h of delivery) where breastfeeding is more likely to start right after



Regional variation in place of delivery, among women interveiwed at six week postpartum: PMA Ethiopia 2019 to 2021 cohort

Fig. 2 Regional variation in place of delivery, among women interviewed at six weeks postpartum: PMA Ethiopia 2019 to 2021 cohort



Early initation of breast feeding

Fig. 3 Proportion of live births who were initiated breastfeeding with in 1 h of delivery, by region: among infants six weeks old and still alive at the time of the interview, PMA Ethiopia 2019–2021 cohort

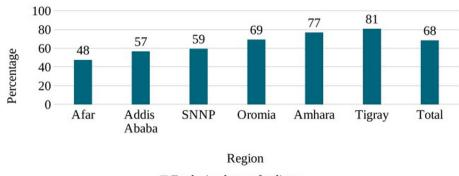
Table 4 Children's breastfeeding initiation time, among infantssix weeks old and still alive at the time of interview, PMA Ethiopia2019-2021 cohort (n=2564)

Time to breastfeeding initiation	n	%
Within 1 h of delivery	1996	77.8
1 h to 24 h. of delivery	648	25.3
24 h. to 48 h. of delivery	103	4.00
>48 h of delivery	74	2.9
BF not initiated by the time of 6 week survey	180	7.0
Total	2564	100

delivery for women who received immediate postnatal care than for mothers who didn't (AOR 1.54; 95% CI 1.07, 2.22).

Mothers who had obstetric complications during birth or within 24 h of birth have a lesser chance for early initiation of breastfeeding (AOR 0.74; 95% CI 0.58, 0.95). Women from the Afar region were less likely to adhere to the suggested breastfeeding initiation time compared to women from other regions (AOR 0.36; 95% CI: 0.14, 0.95).

Table 5 shows crude and adjusted odds ratios (AOR) that were calculated to determine the strength of



Proportion of live births who were exclusively breast feeding with the last 24hrs ; by region, among infants six weeks old and still alive at the time of the interview, PMA Ethiopia 2019-2021 cohort

Exclusive breast feeding

Fig. 4 Proportion of live births who were exclusively breastfeeding with the last 24 h, by region: among infants six weeks old and still alive at the time of the interview, PMA Ethiopia 2019–2021 cohort

association between the co-variates and early initiation of breastfeeding.

Determinants of exclusive breastfeeding (EBF)

The chance of exclusive breastfeeding were more than two times higher for mothers between the ages of 20 and 24 (AOR 1.48; 95% CI 1.01, 2.16) compared to the older age groups. In addition, mothers who had two or more children had a higher odd of exclusive breastfeeding compared to primiparous women (AOR 1.41; 95% CI 1.08, 1.82). Mothers whose baby cried immediately after birth without the need for resuscitation were more likely to exclusively breastfeed (AOR 1.81; 95% CI 1.09, 2.99). The baby's sex had significant association, with female babies having an increased odds of exclusive breastfeeding (AOR 1.38; 95% CI 1.14, 1.67). Mothers whose child had some illness between delivery and six weeks postpartum have a reduced chance for early initiation of breastfeeding (AOR 0.57; 95% CI 0.47, 0.69). Women from Amhara (AOR 3.29; 95% CI 1.86, 5.84) and Tigray region (AOR 4.64; 95% CI 2.59, 8.31) was more likely to exclusively breastfed compared to women from other regions.

Table 6 shows crude and adjusted odds ratios (AOR) that were calculated to determine the strength of association between the co-variates and exclusive breastfeeding.

Discussion

This study aimed to assess early initiation of breastfeeding and exclusive breastfeeding and their determinants among infants of six-week age in Ethiopia. We found that more than three quarters of infants (77.8%) of six weeks old were introduced to breastfeeding within one hour of birth and nearly seven in ten (68.4%) of infants were exclusively breast fed at the six week postpartum period.

A similar rate of early initiation was reported by DHS in Ethiopia (73%) [14], Namibia (74.9%) [24] and Malawi (76.9%) [25] but higher compared to some other sub-Saharan and south east Asian countries. The variation is likely explained by the geographic, economic and cultural difference [11, 12]. Our finding for the rate of exclusive breastfeeding at the age of six week postpartum is close to EDHS finding, 64% at 2 to 3 month of age but higher than the 58% national figure [14]. This could be due to the fact that our data is collected shortly after birth at six-week postpartum period, and this likely reduces the risk of maternal recall bias, which may have impacted results from cross-sectional DHS surveys and other similar studies.

The result of this study revealed that mothers who had vaginal delivery were more likely to initiate breastfeeding within one hour of birth as compared to mothers who had caesarean section. This finding is comparable to previous studies [25, 26] and could be explained by the fact that cesarean delivery may introduce barriers, such as a delay in skin-to-skin contact between mother and child due to anesthesia or other medications.

Delivery assisted by a skilled birth attendant was also positively associated with early initiation of breastfeeding compared to those by traditional birth attendants (TBAs) or other non-health professionals' assisted delivery. Similarly the practice of putting the baby skin-to-skin on mother's chest immediately after birth significantly reduced the breastfeeding initiation time, which is consistent with findings from several other studies This **Table 5** Factors associated with early initiation of breastfeeding: results from unadjusted and adjusted logistic regression model,

 among infants six weeks old and still alive at the time of the interview, PMA Ethiopia 2019–2021 cohort (n = 2564)

	COR (95	OR (95% CI) P-Value				AOR (95% CI)			
Maternal age									
15–19 (ref)									
20 - 24	1.34	(0.90	2.01)	0.152	1.07	(0.68	1.68)	0.776	
25–34	1.07	(0.74	1.56)	0.707	0.83	(0.52	1.34)	0.446	
35–49	0.90	(0.59	1.37)	0.611	0.69	(0.39	1.24)	0.216	
Maternal education									
No education (ref)									
Primary	1.05	(0.82	1.35)	0.699	0.93	(0.69	1.24)	0.604	
Secondary and higher	1.35	(0.99	1.83)	0.060	1.11	(0.75	1.66)	0.595	
Marital status									
Married (ref)									
Unmarried	0.81	(0.52	1.26)	0.341	0.84	(0.52	1.35)	0.472	
Residence									
Rural (ref)									
Urban	1.45	(1.03	2.04)	0.032	1.37	(0.84	2.25)	0.206	
Religion									
Protestant (ref)									
Orthodox	0.89	(0.62	1.28)	0.541	0.73	(0.45	1.18)	0.197	
Muslim	1.17	(0.77	1.79)	0.463	1.17	(0.69	1.98)	0.574	
Catholic/~s	0.67	(0.24	1.84)	0.435	0.50	(0.17	1.46)	0.207	
Parity									
1 (ref)									
2+	1.17	(0.94	1.45)	0.0.16	1.54	(1.13	2.09)	0.006*	
Wealth index									
Low (ref)									
Middle	1.02	(0.74	1.40)	0.918	0.99	(0.70	1.40)	0.944	
High	1.15	(0.85	1.56)	0.352	0.76	(0.51	1.12)	0.165	
ANC visit									
0 visit (ref)									
1–3 visits	0.82	(0.62	1.09)	0.166	0.75	(0.55	1.03)	0.073	
4+visits	1.21	(0.91	1.59)	0.186	1.03	(0.74	1.41)	0.881	
Delivery place									
Home (ref)									
Facility	1.76	(1.37	2.26)	0.000	0.73	(0.33	1.62)	0.432	
Mode of delivery									
Vaginal (ref)									
Caesarean	0.27	(0.19	0.38)	0.000	0.27	(0.17	0.41)	0.000***	
Skilled birth attendant									
No (ref)									
Yes	1.78	(1.38	2.28)	0.000	2.13	(1.01	4.48)	0.046*	
Baby cry/breathe normally	immediately	after birth							
No (ref)									
Yes	9.78	(6.37	15.04)	0.000	3.31	(1.95	5.62)	0.000***	
Baby placed on mother's ch	nest immediat	ely after deliv	ery						
No (ref)									
Yes	3.02	(2.39	3.82)	0.000	1.58	(1.14	2.20)	0.006**	

	COR (959	% CI)		P-Value	AOR (95	P-Value		
Obstetric complication								
No (ref)								
Yes	0.70	(0.56	0.87)	0.001	0.74	(0.58	0.95)	0.017*
Pregnancy intention								
Unintended (ref)								
Intended	1.08	(0.86	1.36)	0.511	1.18	(0.91	1.52)	0.215
Baby gender								
Male (ref)								
Female	1.12	(0.91	1.39)	0.283	1.10	(0.88	1.37)	0.410
PNC within 1 h of birth								
No (ref)								
Yes	1.57	(1.15	2.15)	0.005	1.54	(1.07	2.22)	0.021*
Maternity home								
No (ref)								
Yes	1.15	(0.86	1.53)	0.345	1.11	(0.78	1.58)	0.577
Region								
Addis(ref)								
Tigray	0.91	(0.47	1.74)	0.767	0.96	(0.46	1.99)	0.911
Afar	0.45	(0.20	1.00)	0.049	0.36	(0.14	0.95)	0.040*
Amhara	0.69	(0.37	1.29)	0.248	0.81	(0.39	1.67)	0.565
Oromia	1.24	(0.67	2.29)	0.495	1.18	(0.58	2.40)	0.655
SNNP	1.09	(0.59	2.04)	0.781	1.16	(0.53	2.53)	0.709
Random effect								
Var (EA)	0.80					(0.54	1.18)	

* *P* < 0.05 *** *p* < 0.01 **** *p* < 0.001

finding is consistent with studies conducted in Ethiopia and south Asian countries [26-28].

The role of parity in lack of early initiation of breastfeeding may be related to some interplay between lack of knowledge and experience. In this study the odds of early breastfeeding initiation were almost two times higher for mothers who had two or more children compared to mothers who had one, which was consistent with findings from six low and middle-income countries [29] and Nigeria [10].

Compared to mothers who had no immediate postnatal care, mothers who got the PNC visit within 1 h of delivery initiated timely breastfeeding, possibly reflecting the impact of postpartum follow up services, including the promotion of the breastfeeding message by health professionals. This finding is similar to that of the study conducted in Bangladesh [12].

This study highlighted that complications during labor and within the first 24 h after delivery can negatively impact breastfeeding initiation time, possibly due to an increased postnatal pain from the complication, medications/analgesics or separation of mother and infant in the moments after birth. Furthermore, mothers whose babies needed resuscitation after birth were less likely to initiate breastfeeding immediately following delivery. This was supported by studies conducted in low and middle-income countries [29, 30].

This study revealed that maternal age and parity was significantly associated with exclusive breastfeeding practice. Mothers who were 20–24 years old were more likely to practice exclusive breastfeeding than those who were younger, which is a similar finding to that of a study conducted in West Oromia, Ethiopia [31]. In addition, the chance of exclusive breastfeeding was higher among moms who had two or more children. This might be due to the fact that mothers who has multiple children have more experience and knowledge on EBF when compared to primiparous women [29].

The sex of the infant was also one of the individual level factors significantly associated with exclusive breastfeeding The finding was consistent with studies done in Ethiopia, Cameroon and Angola [32]. The study showed that female infants were more likely to be exclusively breastfed compared to male infants. This may be related with the perception that breast milk alone does not meet their nutritional requirements **Table 6** Factors associated with exclusive breastfeeding/EBF: results from unadjusted and adjusted logistic regression model; among infants six weeks old and still alive at the time of the interview, PMA Ethiopia 2019–2021 cohort (n = 2564)

	COR (95%	% CI)		P-Value	AOR (959	P-Value	
Maternal age							
15–19 (ref)							
Youth (20–24)	1.69	(1.19	2.39)	0.004	1.48	(1.01 2.16)	0.043*
Adult1(25–34)	1.54	(1.11	2.13)	0.009	1.18	(0.79 1.75)	0.419
Adult2(35–49)	1.40	(0.96	2.04)	0.084	0.99	(0.61 1.62)	0.969
Maternal education							
No education (ref)							
Primary	0.83	(0.67	1.04)	0.108	0.83	(0.64 1.07)	0.159
Secondary or higher	1.08	(0.83	1.42)	0.566	1.01	(0.72 1.41)	0.951
Marital status		(· · · · ·					
Married (ref)							
Unmarried	0.94	(0.63	1.43)	0.785	0.94	(0.61 1.45)	0.784
Residence	0151	(0.05		0., 00	0.5 1	(0.01 11.0)	0.701
Rural (ref)							
Urban	1.08	(0.80	1.46)	0.619	1.05	(0.703 1.574)	0.806
Religion	1.00	(0.00	1.10)	0.019	1.05	(0.705 1.57 1)	0.000
Protestant (ref)							
Orthodox	1.46	(1.07	1.99)	0.016	0.76	(0.52 1.11)	0.154
Muslim	1.40	(0.86	1.99)	0.249	0.97	(0.64 1.46)	0.883
Catholic/Others	1.03	(0.80	2.45)	0.955	0.72	(0.29 1.74)	0.463
Parity	1.05	(05	2.45)	0.955	0.72	(0.201.74)	0105
1 (ref)							
2+	1.27	(1.05	1.54)	0.014	1.41	(1.08 1.82)	0.01*
Vealth index	1.27	(1.05	1.54)	0.014	1.41	(1.00 1.02)	0.01
Low (ref)							
Middle	1.29	(0.96	1.73)	0.091	1.29	(0.95 1.75)	0.107
High	1.29	(0.96)	1.73)	0.091	1.29	(0.95 1.75)	0.107
ANC visit	1.24	(0.949	1.02)	0.115	1.15	(0.00 1.59)	0.495
0 visit (ref)	1.07	(0.09.4	1 6 4 6)	0.066	1 16	(0.00.1.50)	0 202
1–3 visits	1.27	(0.984	1.646)	0.066	1.16	(0.88 1.52)	0.303
4 + visits	1.40	(1.097	1.777)	0.007	1.22	(0.94 1.59)	0.138
Delivery place							
Home (ref)	1.10	(0.074	1 270)	0.422	0.00	(0 51 1 07)	0.040
Delivery at facilities	1.10	(0.874	1.379)	0.422	0.98	(0.51 1.87)	0.940
Mode of delivery							
Vaginal (ref)	0.00	(0.500	1.1.46)	0.000	0.07	(0.64.1.47)	0.007
Caesarean	0.82	(0.580	1.146)	0.239	0.97	(0.64 1.47)	0.897
Skilled birth attendant							
No (ref)	4.07	(0.054		0.570	4.05	(0.50.4.00)	0.005
Yes	1.07	(0.851	1.346)	0.562	1.05	(0.58 1.89)	0.885
Baby cry/breathe normall	y immediately	after birth					
No (ref)		-				<i></i>	
Yes	5.25	(3.468	7.947)	0.000	1.81	(1.09 2.99)	0.020*
Baby placed on mother's o	chest immediat	ely after deliver	у				
No (ref)							
Yes	1.44	(1.179	1.761)	0.000	1.21	(0.92 1.60)	0.171

Table 6 (continued)

	COR (95%	6 CI)		P-Value	AOR (959	AOR (95% CI)	
Obstetric complication							
No (ref)							
Yes	0.84	(0.686	1.015)	0.071	0.93	(0.75 1.14)	0.470
Pregnancy intention							
Unintended (ref)							
Intended	0.99	(0.805	1.211)	0.903	1.00	(0.80 1.25)	0.984
Baby sex							
Male (ref)							
Female	1.44	(1.191	1.733)	0.000	1.38	(1.14 1.67)	0.001**
PNC							
No (ref)							
Yes	0.94	(0.760	1.158)	0.552	0.80	(0.61 1.06)	0.123
EBF counseling							
No (ref)							
Yes	1.02	(0.793	1.308)	0.888	0.92	(0.71 1.21)	0.563
Maternity home							
No (ref)							
Yes	1.07	(0.829	1.383)	0.600	0.93	(0.69 1.24)	0.610
Any illness							
No (ref)							
Yes	0.65	(0.535	0.786)	0.000	0.57	(0.47 0.69)	0.000***
Region							
Addis (ref)							
Tigray	3.70	(2.188	6.267)	0.000	4.64	(2.59 8.31)	0.000***
Afar	0.68	(0.367	1.248)	0.211	0.58	(0.28 1.24)	0.159
Amhara	2.88	(1.748	4.738)	0.000	3.29	(1.86 5.84)	0.000***
Oromia	1.66	(1.036	2.644)	0.035	1.54	(0.89 2.63)	0.116
SNNP	1.09	(0.679	1.748)	0.721	1.08	(0.60 1.93)	0.808
Random effect							
Var (EA)	0.44					(0.27 0.69)	

* *P* < 0.05 ** *p* < 0.01 *** *p* < 0.001

and the belief that male infants have a more insatiable appetite and need additional food than female infants, which prompts the early introduction of complementary foods for male infants [33].

Infant comorbidity was negatively associated with exclusive breastfeeding which is concurrent with other studies [32, 34]. The possible justification might be that when the infant became sick, mothers may perceive that a change in the diet is essential to boost the energy and immunity of the infant. Furthermore, they may perceive additional foods may also be a treatment option for the sick infant.

Distribution of both early initiation of breastfeeding and exclusive breastfeeding rates vary across the regional states in Ethiopia. Similar to the EDHS finding [14], mothers from Afar region have a lesser chance for early initiation of breastfeeding. This could be related to the high prevalence of home delivery, as well as cultural and traditional beliefs, myths, and misconceptions about breastfeeding in this region [35]. Mothers from Tigray and Amhara had significantly higher odds of EBF than the others. This is supported by a EDHS analysis studies and could be explained by differences in culture, socioeconomic status and availability of health resources across the different regions of Ethiopia [36, 37].

One of the strengths of this study is that we used data from the PMA Ethiopia which is a national longitudinal survey collecting panel data from the six regions, thus enabling us to prospectively determine the rates of early initiation of breastfeeding and exclusive breastfeeding at six-week postpartum period, when mothers have a better recall. Limitations of our study include, even though the time duration was not over months and years, we still rely on maternal recall and self-reporting about precisely when they initiated breastfeeding and whether they exclusively breastfed in the day prior to the survey. Furthermore, as the PMA panel survey did not cover all the regions, the regional-level analysis can only be inferred to the six regions included in the survey.

Conclusions

The rate of early initiation of breastfeeding and exclusive breastfeeding in Ethiopia are improving in comparison to the global benchmark, but they remain suboptimal and below the national target. Early initiation of breastfeeding and EBF in Ethiopia are associated with various sociodemographic, maternal and child health service characteristics. Intervention strategies should target the regional variations, nulliparous women, mothers with caesarean deliveries, obstetric complications and neonatal illness/care. In addition, further research (qualitative study) is required to better understand the causes for the regional variations in these breastfeeding patterns. Those factors associated with these key breastfeeding indicators should assist with more effective strategies to scale-up breastfeeding interventions.

Abbreviations

AIC	Akaike Information Criteria
ANC	Antenatal care
AOR	Adjusted odds ratio
CI	Confidence interval
COR	Crude odds ratio
DHS	Demographic and Health Survey
EBF	Exclusive Breastfeeding
EDHS	Ethiopian Demographic and Health Survey
LBW	Low birthweight
PMA	Ethiopia: Performance Monitoring for Action Ethiopia
PNC	Postnatal care
SNNP	Southern Nations, Nationalities, and Peoples
WHO	World Health Organization

Acknowledgements

The authors are very grateful to the entire PMA Ethiopia team.

Authors' contributions

The authors confirm contribution to the paper as follows: Study conceptualization: Addisalem Zebene Armdie; Methodology: Solomon Shiferaw, Assefa Seme; Project Investigation: Solomon Shiferaw, Assefa Seme; Project Administration: Solomon Shiferaw, Assefa Seme, Selamawit Desta, Mahari Yihdego, Addisalem Zebene Armdie;Formal analysis: Bedilu Alamirie Ejigu; Writing – original draft: Addisalem Zebene Armdie. All authors reviewed the manuscript.

Funding

This work was supported by the Bill & Melinda Gates Foundation-INV 009466. The funders had no role in study design, data collection and analysis, decision to publish, or preparation of the manuscript.

Availability of data and materials

The datasets generated during the study are publicly available from the PMA website.

https://www.pmadata.org/data/request-access-datasets.

Declarations

Consent for publication

NA.

Competing interests

The authors declare no competing interests.

Author details

¹PMA Ethiopia, Addis Ababa University, Addis Ababa, Ethiopia. ²Department of Statistics, College of Natural and Computational Sciences, Addis Ababa University, Addis Ababa, Ethiopia. ³School of Public Health, Addis Ababa University, Addis Ababa, Ethiopia. ⁴Department of Population Family and Reproductive Health, Johns Hopkins Bloomberg School of Public Health, Baltimore, MD, USA.

Received: 31 March 2023 Accepted: 19 December 2023 Published online: 04 January 2024

References

- 1. Global, regional, and national progress towards Sustainable Development Goal 3.2 for neonatal and child health: all-cause and cause-specific mortality findings from the Global Burden of Disease Study 2019. Lancet. 2021;398(10303):870–905.
- 2. Devine S, Taylor G, UNICEF. Every child alive: The urgent need to end newborn deaths: Unicef; 2018.
- Trivedi D. Cochrane Review Summary: Community-based intervention packages for reducing maternal and neonatal morbidity and mortality and improving neonatal outcomes. Prim Health Care Res Dev. 2016;17(4):317–8.
- World Health Organization. Indicators for assessing infant and young child feeding practices: definitions and measurement methods. 2021.
- Menchetti L, Traina G, Tomasello G, Casagrande-Proietti P, Leonardi L, Barbato O, Brecchia G. Potential benefits of colostrum in gastrointestinal diseases. Front Biosci. 2016;8(2):331–51.
- Lemas DJ, Yee S, Cacho N, Miller D, Cardel M, Gurka M, et al. Exploring the contribution of maternal antibiotics and breastfeeding to development of the infant microbiome and pediatric obesity. Semin Fetal Neonatal Med. 2016;21(6):406–9.
- Hidayah F, Retno YL, Budihastuti UR. Meta-analysis: The effect of early breastfeeding initiation on hypothermia and diarrhea in infants. J Matern Child Health. 2021;6(6):642–52.
- Hanieh S, Ha TT, Simpson JA, Thuy TT, Khuong NC, Thoang DD, et al. Exclusive breast feeding in early infancy reduces the risk of inpatient admission for diarrhea and suspected pneumonia in rural Vietnam: a prospective cohort study. BMC Public Health. 2015;15:1166.
- Duodu PA, Duah HO, Dzomeku VM, Boamah Mensah AB, Aboagye Mensah J, Darkwah E, Agbadi P. Consistency of the determinants of early initiation of breastfeeding in Ghana: insights from four Demographic and Health Survey datasets. Int Health. 2021;13(1):39–48.
- Berde AS, Yalcin SS. Determinants of early initiation of breastfeeding in Nigeria: a population-based study using the 2013 demograhic and health survey data. BMC Pregnancy Childbirth. 2016;16:32.
- Adhikari M, Khanal V, Karkee R, Gavidia T. Factors associated with early initiation of breastfeeding among Nepalese mothers: further analysis of Nepal Demographic and Health Survey, 2011. Int Breastfeed J. 2014;9:21.
- Karim F, Khan ANS, Tasnim F, Chowdhury MAK, Billah SM, Karim T, et al. Prevalence and determinants of initiation of breastfeeding within one hour of birth: An analysis of the Bangladesh Demographic and Health Survey, 2014. PLoS ONE. 2019;14(7): e0220224.
- Issaka AI, Agho KE, Renzaho AM. Prevalence of key breastfeeding indicators in 29 sub-Saharan African countries: a meta-analysis of demographic and health surveys (2010–2015). BMJ Open. 2017;7(10): e014145.
- 14. Central Statistical Agency (CSA) [Ethiopia] and ICF. The DHS program: demographic and health surveys. Rockville: ICF Macro. 2016.
- 15. Ahmed AE, Salih OA. Determinants of the early initiation of breastfeeding in the Kingdom of Saudi Arabia. Int Breastfeed J. 2019;14:13.
- Rahman MA, Khan MN, Akter S, Rahman A, Alam MM, Khan MA, Rahman MM. Determinants of exclusive breastfeeding practice in Bangladesh: Evidence from nationally representative survey data. PLoS ONE. 2020;15(7): e0236080.

- 17. Sharma IK, Byrne A. Early initiation of breastfeeding: a systematic literature review of factors and barriers in South Asia. Int Breastfeed J. 2016;11:17.
- Yalçin SS, Berde AS, Yalçin S. Determinants of exclusive breast feeding in Sub-Saharan Africa: a multilevel approach. Paediatr Perinat Epidemiol. 2016;30(5):439–49.
- Zimmerman L, Desta S, Yihdego M, Rogers A, Amogne A, Karp C, et al. Protocol for PMA-Ethiopia: A new data source for cross-sectional and longitudinal data of reproductive, maternal, and newborn health. Gates Open Res. 2020;4:126.
- 20. World Health Organization. Indicators for assessing infant and young child feeding practices: part 2: measurement. 2010.
- Asparouhov T, Masyn K, Muthen B, editors. Continuous time survival in latent variable models. Proceedings of the joint statistical meeting in Seattle; 2006.
- 22. Carle AC. Fitting multilevel models in complex survey data with design weights: Recommendations. BMC Med Res Methodol. 2009;9:49.
- 23. L. S. Stata statistical software: Release 17. College Station, TX: StataCorp LP.2021.
- Ndirangu MN, Gatimu SM, Mwinyi HM, Kibiwott DC. Trends and factors associated with early initiation of breastfeeding in Namibia: analysis of the Demographic and Health Surveys 2000–2013. BMC Pregnancy Childbirth. 2018;18(1):1–10.
- Nkoka O, Ntenda PAM, Kanje V, Milanzi EB, Arora A. Determinants of timely initiation of breast milk and exclusive breastfeeding in Malawi: a population-based cross-sectional study. Int Breastfeed J. 2019;14:37.
- John JR, Mistry SK, Kebede G, Manohar N, Arora A. Determinants of early initiation of breastfeeding in Ethiopia: a population-based study using the 2016 demographic and health survey data. BMC Pregnancy Childbirth. 2019;19:69.
- Karim F, Billah SM, Chowdhury MAK, Zaka N, Manu A, Arifeen SE, Khan ANS. Initiation of breastfeeding within one hour of birth and its determinants among normal vaginal deliveries at primary and secondary health facilities in Bangladesh: A case-observation study. PLoS ONE. 2018;13(8): e0202508.
- Senanayake P, O'Connor E, Ogbo FA. National and rural-urban prevalence and determinants of early initiation of breastfeeding in India. BMC Public Health. 2019;19(1):1–13.
- 29. Patel A, Bucher S, Pusdekar Y, Esamai F, Krebs NF, Goudar SS, et al. Rates and determinants of early initiation of breastfeeding and exclusive breast feeding at 42 days postnatal in six low and middle-income countries: A prospective cohort study. Reprod Health. 2015;12(Suppl 2):S10.
- Gurung R, Sunny AK, Paudel P, Bhattarai P, Basnet O, Sharma S, et al. Predictors for timely initiation of breastfeeding after birth in the hospitals of Nepal- a prospective observational study. Int Breastfeed J. 2021;16:1–7.
- Nemera B, Merga H. Exclusive breastfeeding practice and associated factors among rural mothers with 6–12-month-old children in west Oromia, Ethiopia. African J Midwifery Women Health. 2021;15(2):1–10.
- Tsegaw SA, Ali Dawed Y, Tadesse AE. Exploring the determinants of exclusive breastfeeding among infants under-six months in Ethiopia using multilevel analysis. PLoS ONE. 2021;16(1): e0245034.
- Dietrich Leurer M, Petrucka P, Msafiri M. Maternal perceptions of breastfeeding and infant nutrition among a select group of Maasai women. BMC Pregnancy Childbirth. 2019;19:8.
- Bazie E, Birara A, Ghanna E. Exclusive breast feeding prevalence and associated factors an institutional based cross sectional study in Bahir dar Northwest Ethiopia. Int J Homeopathy Nat Med. 2019;5:42.
- Tsegaye M, Ajema D, Shiferaw S, Yirgu R. Level of exclusive breastfeeding practice in remote and pastoralist community, Aysaita woreda, Afar. Ethiopia Int Breastfeed J. 2019;14:6.
- Ahmed KY, Page A, Arora A, Ogbo FA. Trends and determinants of early initiation of breastfeeding and exclusive breastfeeding in Ethiopia from 2000 to 2016. Int Breastfeed J. 2019;14:40.
- Lucha TA, Mengistu AK. Factors associated with early initiation of breastfeeding among children less than 24 months old: the 2019 Ethiopian mini demographic and health survey. Arch Public Health. 2022;80:164.

Publisher's Note

Springer Nature remains neutral with regard to jurisdictional claims in published maps and institutional affiliations.

Ready to submit your research? Choose BMC and benefit from:

- fast, convenient online submission
- thorough peer review by experienced researchers in your field
- rapid publication on acceptance
- support for research data, including large and complex data types
- gold Open Access which fosters wider collaboration and increased citations
- maximum visibility for your research: over 100M website views per year

At BMC, research is always in progress.

Learn more biomedcentral.com/submissions

